

Ministry of Health Portal

User Manual – Medical Centers Directory

Table of Contents

| Introduction | |
|--|---|
| Medical Centers Directory3 | |
| | |
| | |
| List of Figures | |
| Figure1: Service Description Screen | 3 |
| Figure [†] : Search Screen | 4 |
| Figure ": Information on Each Medical Center | 5 |



Introduction

The aim of this service is to search for all private health facilities in the Kingdom using a variety of search criteria, showing the search results for the user to find out information about the health facility, address, and contact method.

Medical Centers Directory

The user can access the "Medical Centers Directory" through the portal's main page by choosing "e-Services", then clicking on "Electronic Directories", where he/she should click on "Medical Centers Directory".

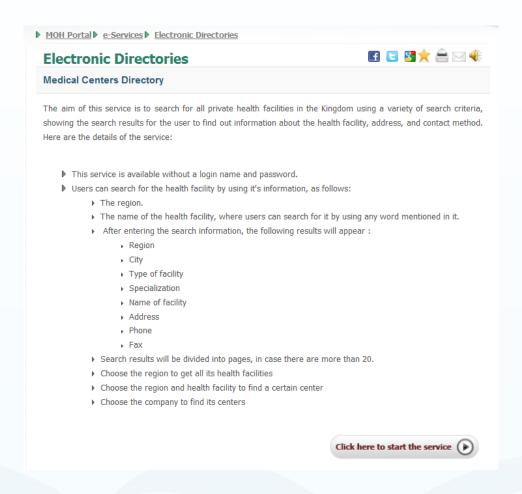


Figure 1: Service Description Screen



The previous figure shows the service's page which includes an introduction about the service and how to use it.

Click on "click here to start the service" to view the following screen:

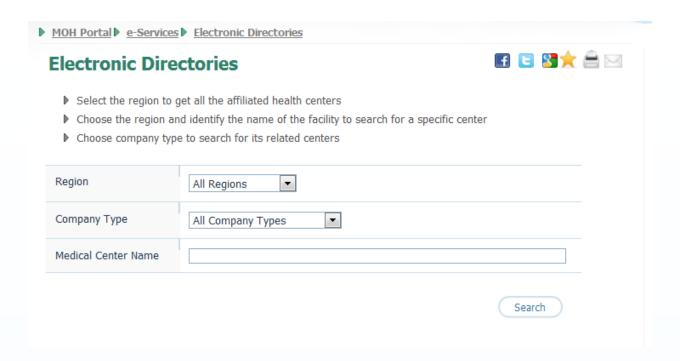


Figure Y: Search Screen

User should enter the below-mentioned search criteria:

| Region | Select a single region or all regions |
|---|---------------------------------------|
| Company Type | Select a single type or all types |
| Medical Center Name (to search for a particular center) | Enter the center's name |

After entering the search criteria, user should click on "Search" to view the following screen:



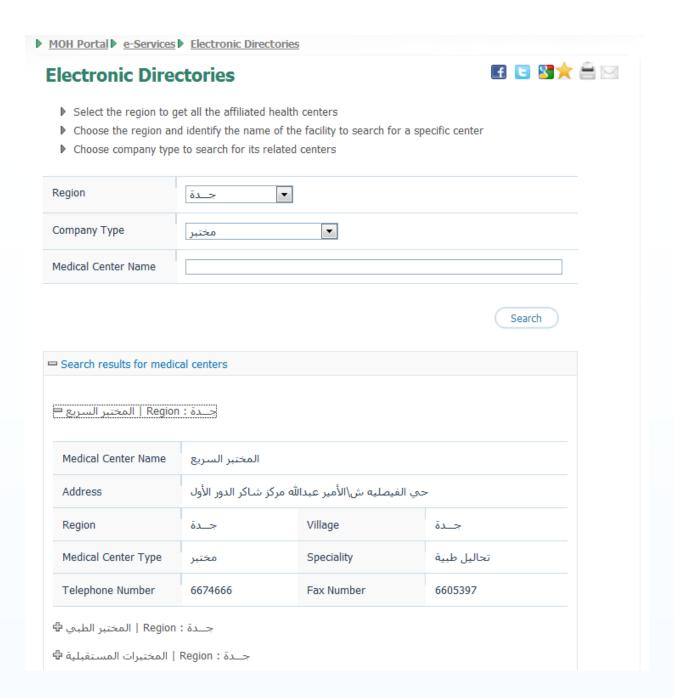


Figure ": Information on Each Medical Center

This screen includes the below-mentioned information on each medical center:



| Medical Center Name | Address |
|---------------------|------------|
| Region | Village |
| Medical Center Type | Specialty |
| Telephone Number | Fax Number |

